Marketing Communication

BL GLOBAL EQUITIES B EUR Acc



Fund Characteristics

Investment Objective

AUM	€ 329.54 Mln	
Fund Launch date	11/03/2000	
Share Class Launch Date	06/11/2000	
ISIN	LU0117287580	
Reference currency	EUR	
Legal structure	SICAV	
Domicile	LU	
European Passport	Yes	
Countries of registration		
AT, BE, CH, DE, DK, ES, FI, FR,	GB, IT, LU, NL,	
NO, PT, SE, SG		
Risk Indicator (SRI)	4	,
SFDR Classification	8	

Reference Index

MSCI AC World NR EUR

Fund Manager Maxime Hoss

Deputy Joël Reuland





Management Company

BLI - Banque de Luxembourg Investments 16, Boulevard Royal L-2449 Luxembourg Tel: (+352) 26 26 99 - 1 www.bli.lu

Dealing & Administrator Details			
UI efa S.A.			
Telephone	+352 48 48 80 582		
Fax	+352 48 65 61 8002		
Dealing frequency	daily ¹		
Cut-off-time	17:00 CET		
Front-load fee	max. 5%		
Redemption fee	none		
NAV calculation	daily ¹		
NAV publication	www.fundinfo.com		

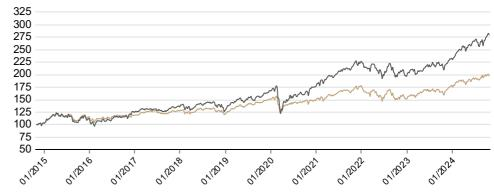
¹ Luxembourg banking business day

The fund's objective is to generate long-term capital gains by investing in high-quality companies listed on equity markets anywhere in the world that have a solid sustainable competitive advantage. It aims to generate higher risk-adjusted returns than its benchmark universe over a full market cycle. A minimum of 30% of the fund's assets will be invested in sustainable assets The fund manager implements an active, long-term strategy based on solid convictions. **Key Facts** • An active, fundamental, conviction-based and purely bottom-up approach, oriented towards the long term; · Constant attention is paid to the quality of the fundamentals and the valuation of the companies included in the portfolio; · Integration of ESG factors at different stages of the investment process (exclusions, analysis, valuation, monitoring of controversies, voting policy and engagement);

· Non-benchmarked management resulting in significant deviations from the initial investment universe; Low turnover

Fund Performance

Past performance does not predict future returns. References to a market index or peergroup are made for comparison purposes only; the market index or peergroup are not mentioned in the investment policy of the sub-fund. Investors are also invited to consult the performance chart disclosed in the key information document of the shareclass.



BL Global Equities B EUR Acc

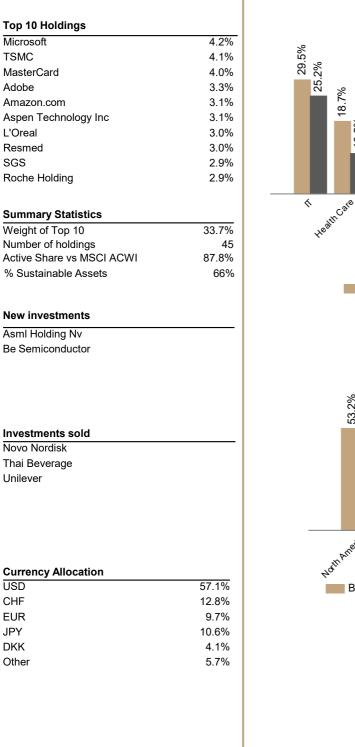
Reference Index

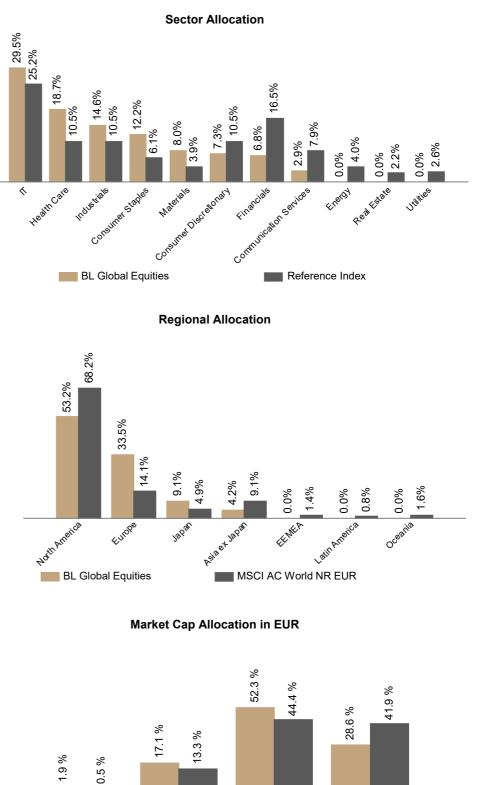
Yearly Performance	YTE) 2	023 2	022 20	21 2020	2019
B EUR Acc	8.8%	6 17.	9% -15.	.0% 18.4	% 0.1%	23.2%
Reference Index	18.0%	6 18.	1% -13.	.0% 27.5	6.7%	28.9%
Cumulative Performance	1 Month	1 year	3 years	5 years	10 years	Since launch
B EUR Acc	-2.6%	19.8%	14.2%	32.8%	94.2%	153.8%
Reference Index	0.5%	29.3%	25.2%	73.8%	174.8%	234.9%
Annualized Performance		1 year	3 years	5 years	10 years	Since launch
B EUR Acc		19.8%	4.5%	5.8%	6.9%	4.0%
Reference Index		29.3%	7.8%	11.7%	10.6%	5.2%
Annualized Volatility		1 year	3 years	5 years	10 years	Since launch
B EUR Acc		9.0%	12.3%	13.2%	11.9%	13.2%
Reference Index		9.6%	12.8%	16.1%	14.8%	15.9%

Marketing Communication

BL GLOBAL EQUITIES B EUR Acc

BL BANQUE DE LUXEMBOURG INVESTMENTS





25-2000

7 200 bri

MSCI AC World NR EUR

BL Global Equities

2500

5.250

October 2024

Marketing Communication

BL GLOBAL EQUITIES B EUR Acc



After a favourable month in September following the start of the Federal Reserve's monetary easing cycle, there was no clear trend on the equity markets in October. Although the upcoming US presidential elections at the beginning of November deterred most of the indices from any strong advances, sector performances were impacted by the polls gradually moving towards Trump gaining a slight lead over Harris. As a result, the MSCI All Country World Index Net Total Return expressed in euros advanced slightly, by 0.5% over the month. In terms of regions, the S&P 500 in the United States declined by 1.0% (in USD) and the Stoxx 600 Europe by 3.4% (in EUR). The weakness of the yen helped Japan's Topix to rise by 1.9% (in JPY). The MSCI Emerging Markets index fell by 4.4% (in USD) in the wake of the Chinese equity markets' correction after their very sharp rise the previous month. In terms of sectors, communication services, finance and energy were the best performers, while healthcare, consumer staples and materials brought up the rear.

The fund underperformed the MSCI All Country World equity index over the month.

Its sector allocation and stock selection effect were detrimental. At sector level, the overweight position in healthcare and consumer staples had a negative impact on performance, as did the underweighting of communication services, energy and financials. There was also a negative geographical allocation effect, as the portfolio is overweight in European markets and underweight in the United States at a time when the US strongly outperformed.

Among the main negative contributors, European consumer stocks Pernod Ricard, L'Oréal and LVMH continue to suffer from the weakness of the Chinese consumer and a slowdown in consumption in the United States after several very buoyant post-covid quarters. Furthermore, these stocks would also be particularly exposed to a potential increase in US tariffs.

Disco, TSMC and Recruit were among the main positive contributors.

Within the portfolio, we increased our exposure to the semiconductor sector by adding to our position in the Japanese company Disco and opening new positions in ASML and BESI.

ASML is the world's leading supplier of photolithography machines (market share of over 80%), which are essential for the manufacture of semiconductors. Founded in 1984 and based in Veldhoven (Netherlands), ASML designs and manufactures state-of-the-art lithography equipment used to produce microscopic circuits on silicon wafers, used in the production of microchips. Its cutting-edge extreme ultraviolet (EUV) technology is essential for designing the smallest and most powerful chips found in modern electronics. ASML's innovations are driving advances in computing, smartphones and artificial intelligence. Serving major semiconductor manufacturers such as Intel, TSMC and Samsung, ASML plays a central role in the global technology supply chain.

BE Semiconductor Industries (BESI) is a Dutch company that manufactures semiconductor production equipment. It specialises in advanced packaging, with a particular focus on chip bonding technologies used in the creation of electronic chips. Founded in 1995, BESI has become a leader in its field, with a strong presence in high-tech industries such as 5G, artificial intelligence and automotive electronics. Its products help to make electronic devices faster and more efficient. Although smaller than some of its competitors, BESI focuses on innovation and high-margin products, making it a competitive player in the global semiconductor market. BESI's customers include Micron, Nvidia, TSMC, Infineon, Texas Instruments, Intel and Foxconn.

To finance these purchases, we sold Unilever and Thai Beverage.

October 2024

BL Global Equities B EUR Acc



Investor Type	Clean Share	Share class	Curr.	Income	Mgmt Fees	On-going charges	ISIN	Bloomberg Ticker
Institutional	No	BI	EUR	Acc	0.60%	0.75%	LU0439765164	BLGLBEI LX
Retail	No	А	EUR	Dis	1.25%	1.48%	LU0439764787	BLGLBEA LX
Retail	Yes	AM	EUR	Dis	0.85%	1.05%	LU1484140683	BLGLEAM LX
Retail	No	В	EUR	Acc	1.25%	1.46%	LU0117287580	BLGLBEQ LX
Retail	Yes	BM	EUR	Acc	0.85%	1.06%	LU1484140766	BLGLEBM LX

October 2024

Marketing Communication

BL GLOBAL EQUITIES B EUR Acc



This document has been drawn up by BLI - Banque de Luxembourg Investments ("**BLI**") and is **intended solely for professional investors**. It refers directly or indirectly to one or more financial products (the "**Financial Product**") and constitutes a **marketing communication** within the meaning of Regulation (EU) 2019/1156 of 20 June 2019 on facilitating cross-border distribution of collective investment undertakings.

The economic, financial and non-financial information contained in this document (the "**Information**") is provided on the basis of the information known at the date of publication and is subject to change without notice. The Information originates (in whole or in part) from sources external to BLI or is based on such sources. BLI believes it has taken reasonable measures to ensure that the Information is accurate and up-to-date as of the date of this document. However, BLI cannot guarantee the accuracy and/or timeliness of the Information.

The Information does not constitute investment advice, an invitation to invest in the Financial Product, or legal or tax advice.

All recipients of this document should be aware that:

- All investments in the Financial Product entail specific risks, which are detailed in the issue document and in the Key Information Document of the Financial Product.
- The past performance of the Financial Product is no guarantee of its future performance. The value of the Financial Product and the income derived from it may rise or fall and investors may not recover their initial investment.
- Any performance data presented in this document does not take into account any commissions, fees or taxes incurred in connection with the subscription
 or redemption of units in the Financial Product.
- The Financial Product is not managed by reference to a benchmark index.

In general, BLI assumes no responsibility for the future performance of any Financial Product. BLI cannot be held liable for any decisions that a recipient of this document may or may not make on the basis of the Information. Individuals interested in investing in a Financial Product must ensure the suitability of such an investment for their personal situation and seek independent advice, if needed or in case of doubt. They must also consider the characteristics and objectives of the Financial Product, in particular where reference is made to sustainability-related aspects in accordance with Regulation (EU) 2019/2088 of the European Parliament and of the Council of 27 November 2019 on sustainability-related disclosures in the financial services sector. This Information is available on BLI's website at www.bli.lu.

Investment in the Financial Product may only be made on the basis of the issue document, the Key Information Document and the most recent annual report or semi-annual report of the Financial Product; these documents are in each case in the version in force at the time the investment decision is made (the "**Documents**"). The Documents are available free of charge upon request by post addressed to BLI – Banque de Luxembourg Investments, 16, boulevard Royal, L-2449 Luxembourg or by e-mail addressed to info@bli.lu. BLI can also indicate the languages in which each Document is available.

Individuals interested in investing in the Financial Product are informed that a summary of their investor rights is available on BLI's website at:

https://www.banquedeluxembourginvestments.com/en/bank/bli/our-investment-funds/legal-documents

Finally, BLI wishes to emphasise that it may decide at any time to cease marketing the Financial Product, subject to compliance with the applicable legal and regulatory provisions.

This document may not be reproduced, in whole or in part, without the prior written consent of BLI.

BLI - Banque de Luxembourg Investments, a management company approved by the *Commission de Surveillance du Secteur Financier Luxembourg (CSSF)* 16, boulevard Royal L-2449 Luxembourg RCS number: B80479.

Specific Information concerning MSCI Data:

All MSCI data is provided "as is". Neither MSCI nor any other party involved in or related to compiling, computing or creating the MSCI data makes any express or implied warranties or representations with respect to such data (or the result to be obtained by the use thereof) and all such parties hereby expressly disclaim all warranties of originality, accuracy, completeness, merchantability or fitness for a particular purpose with respect to any such data. Without limiting any of the foregoing, in no event shall MSCI, any of its affiliates or any third party involved in or related to compiling, computing or creating the data have any liability for any direct, indirect, special punitive, consequential or any other damages (including lost profits) even if notified of the possibility of such damages. No further distribution or dissemination of the MSCI data is permitted without MSCI's express written consent.

Specific Information concerning GICS Data:

The Global Industry Classification Standard ("GICS") was developed by and is the exclusive property and a service mark of MSCI Inc. ("MSCI") and Standard and Poor's, a division of The McGraw-Hill Companies, Inc. ("S&P") and is licensed to use by Banque de Luxembourg S.A.. Neither MSCI, S&P nor any third party involved in making or compiling the GICS or any GICS classifications makes any express or implied warranties or representations with respect to such standard or classification (or the results to be obtained by the use thereof), and all such parties hereby expressly disclaim all warranties of originality, accuracy, completeness, merchantability and fitness for a particular purpose with respect to any of such standard or classification. Without limiting any of the foregoing, in no event shall MSCI, S&P, any of their affiliates or any third party involved in making or compiling the GICS or any GICS classification have any liability for any direct, indirect, special, punitive, consequential or any other damages (including lost profits) even if noticed of the possibility of such damages.

Specific Information for Switzerland:

Legal documentation of the fund may be obtained, free of charge, at the offices of the Swiss representative, CACEIS (Switzerland) S.A.,7-9, Chemin de Précossy, CH-1260 Nyon, Switzerland, in accordance with the provisions of the Swiss Collective Investment Schemes Act of 23 June 2006 ("CISA"). The SICAV has appointed Banque CIC (Suisse) SA, Marktplatz 13, CH-4001 Bâle, Switzerland to act as paying agent for Switzerland. The present document may be distributed to Swiss qualified investors.

Specific Information for France:

The present document may be distributed to French professional investors.